





Edge Protection Seal Profiles

Materials NBR / MVQ (Silicone), FDA Compliant

SPECIFICATION

Types

- Type A: Upper seal profile
- Type D: Side seal profile

Clamping profile / seal profile Acrylonitrile butadiene rubber **NBR**

- FDA compliant
- Blue, RAL 5012
- Clamping profile hardness 70±5 Shore A
- Seal profile hardness 30±5 Shore A
- Temperature resistant from -30 °C to 100 °C

Clamping profile / seal profile Silicone rubber **MVQ**

- FDA compliant
- Blue, RAL 5010
- Clamping profile hardness 60 ± 5 Shore A
- Seal profile hardness 60±5 Shore A
- Temperature resistant from -50 °C to 200 °C

Clamping insert

Stainless steel wire polyester clamping band AISI 304



Edge protection seal profiles GN 2190 can be used to seal doors, covers and hatches. The profiles can be pushed onto the edges of metal sheets and plates by hand. The embedded clamping insert prevents it from detaching. Glue or other adhesives are not required.

Thanks to the use of FDA compliant materials, the profiles are suitable for applications with corresponding requirements. In addition to approval as per FDA 21 CFR 177.2600, the silicone version satisfies the guidelines of 3-A Sanitary Standard Inc. and DIN ISO 10993.

The profiles made of NBR are particularly suited for applications where they may come into contact with oils, greases, or similar fluids.

When installed, the profile should be compressed slightly by the adjacent components according to measurement w_2 . This ensures an optimal seal. It is recommended to adhere to the placement radii $(r_1...\,r_4)$ guidelines in order to ensure a tight and long lasting profile seal and to make assembly easier.

The seal profile made of NBR has venting holes on one side for production-related reasons (at a distance of about 2 m), which should be taken into account for design and installation.

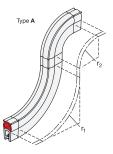


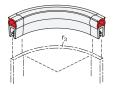
ON REQUEST

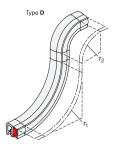
- Material MVQ in other colors

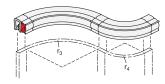
TECHNICAL INFORMATION

- Elastomer Characteristics (see page A32)
- Stainless Steel Characteristics (see page A26)













Type A











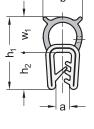




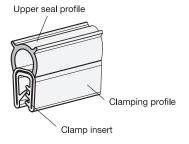


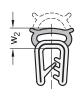


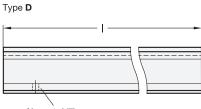


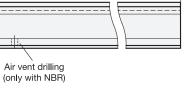


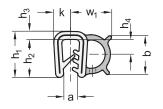
Air vent drilling (only with NBR)

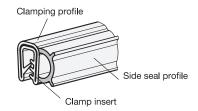














GN 2190-A

Description	hı	Length I in m	a	b	h2	rı	r2	r3	W1	w2 At 50% of the permissible deformation	44
GN 2190-NBR-20,5-A-20	20.5	20	1 - 3.5	11	10.5	90	50	30	10	7	3200
GN 2190-MVQ-20,5-A-20	20.5	20	1 - 3.5	11	10.5	150	100	25	10	7	2400

GN 2190-D

Description	hı	Length I in m	a	b	h2	hз	h4	k	r1	r2	r3	r4	W 1	w2 At 50% of the permissible deformation	2,2
GN 2190-NBR-13-D-20	13	20	1 - 3.5	11	10.75	2.25	4.5	4.75	40	50	100	80	11.25	8.75	3200
GN 2190-MVQ-13-D-20	13	20	1 - 3.5	11	10.75	2.25	4.5	4.75	40	50	100	80	11.25	8.75	2400